

# Alfa Laval SaniMidget UltraPure

Rotary Spray Head

## Introduction

The Alfa Laval SaniMidget UltraPure is a rotary spray head tank cleaning machine for hygienic environments. Designed to clean tanks from 1 - 10 m<sup>3</sup>.

The Alfa Laval SaniMidget UltraPure minimizes the consumption of water, and cleaning media. Easy to customize to meet customer requirements, the SaniMidget UltraPure allows companies to spend less time cleaning and more time producing.

Alfa Laval UltraPure equipment is designed and configured to meet the high demands of the biotech and pharmaceutical industry. Special attention is given to documentation, material and surface finish, in compliance with current Good Manufacturing Practices (cGMP) and other guidance for this industry.

#### Application

The Alfa Laval SaniMidget UltraPure is engineered for the removal of residues from hygienic tanks across the biotech and pharmaceutical industries.

#### Benefits

- 40% faster cleaning = more time for production
- Saves up to 40% of your cleaning cost
- Dynamic cleaning performance and 360° full wetting
- · Easy to retrofit traditional spray balls to a more economical solution

### Standard design

Different choice of spray patterns suitable for various applications and tank designs, ranging from simple tanks to more complex tanks with structures such as agitator and baffles. The SaniMidget UltraPure is lubricated by the cleaning media.

#### Working principle

The flow of the cleaning media causes the head of the Alfa Laval SaniMidget UltraPure to rotate, and the fan-shaped jets layout a swirling pattern throughout the tank or reactor. This generates the wetting/impact needed for the efficient removal of the residual product; the cascading flow covers all internal surfaces of the vessel.



# Spray Pattern







#### Certificates

Q-doc, Q-doc incl. FAT & SAT and ATEX.







# TECHNICAL DATA

Lubricant:	Self-lubricating with the cleaning fluid
Wetting radius:	Max. 3 m
Impact cleaning radius:	Max. effective 1.4 m
Pressure	
Working pressure:	1-3 bar

Working pressure:	1-3 bar
Recommended pressure:	2 bar

# PHYSICAL DATA

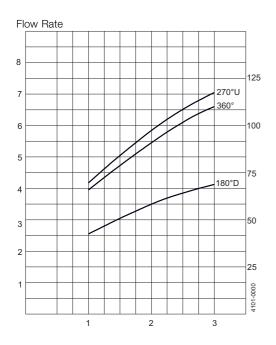
No. 1. 1.	
Materials	AISI 316L (UNS S31603). PTFE*
* FDA compliance 21CFR§177	
Clip parts:	316
Standard Surface finish	
exterior + Electro polished:	Ra 0.5µm
internal + Electro polished:	Ra 0.5µm_
Temperature	
Max. working temperature:	95 °C
Max. ambient temperature:	140 °C
Weight	
clip-on:	0.30 kg.
On pipe:	0.55/0.90 kg.
Connections	
- Weld-on: 1" ISO 2037, or DN25 DIN11850-R2, or 1" BPE US	
- Clip-on: 1" ISO 2037, or DN25 DIN11850-R1 or R2, or 1" BPE US	

## Caution

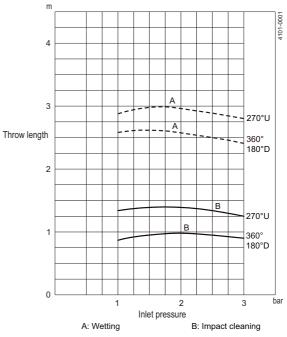
Avoid hydraulic shock, hard and abrasive particles in the cleaning liquid, as this can cause increased wear and/or damage of internal mechanisms. In general, a filter in the supply line is recommended. Do not use for gas evacuation or air dispersion. For steaming we refer to the manual.

## Qualification Documentation

Documentatio	on specification
Q-doc	Equipment Documentation includes: - EN 1935/2004 DoC - EN 10204 type 3.1 inspection Certificate and DoC - FDA DoC - GMP EC 2023/2006 DoC - EU 10/2011 DoC - ADI DoC - QC DoC
ATEX	ATEX approved machine for use in explosive atmospheres. Catagory 1 for installation in zone 0/20 in accordance with Directive 2014/34/EU II 1G Ex h IIC 85°C175°C Ga II 1D Ex h IIIC 785°CT140°C Da
Q-doc + FAT-SAT	Qualification Documentation includes   Q-doc   - RS, Requirement Specification   - DS, Design specification incl. Traceability Matrix   - FAT, Factory acceptance Test incl. IQ and OQ   - SAT, Site Acceptance Test protocol incl. IQ and OQ for End-User Execution



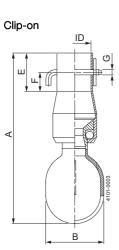
Cleaning Radius



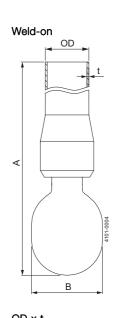
For clip-on models, the flow rate is increased by approx. 0.5  $\mbox{m}^3/\mbox{h}.$ 

# Dimensions

(mm)



ID	
ISO:	<b>ø</b> 25.3 mm
BPE US:	<b>ø</b> 25.7 mm
DIN Range 1:	<b>ø</b> 28.3 mm
DIN Range 2:	<b>ø</b> 29.3 mm



ODxt	
ISO:	<b>ø</b> 25 x 1.2 mm
BPE US:	ø25.4 x 1.65 mm
DIN Range 1:	ø28 x 1 mm
DIN Range 2:	<b>ø</b> 29 x 1.5 mm

Туре	А	В	E	F	G
Clip-on	133.5	<b>ø</b> 45	30	15	ø4
Weld-on	120.5	<b>ø</b> 45			

Alfa Laval reserves the right to change specifications without prior notification.

How to contact Alfa Laval Contact details for all countries are continually updated on our website. Please visit www.alfalaval.com to access the information direct.