

Alfa Laval MultiJet 45

Rotary jet heads

Introduction

The Alfa Laval MultiJet 45 is a rotary jet head tank cleaning machines for use in industrial environments. Built to clean tanks with capacities up to 500

 m_3 it combines pressure and flow to create high-impact cleaning jets that rotate in a repeatable and reliable 360-degree cleaning pattern

The MultiJet 45 minimizes the consumption of water, and cleaning media. Easy to customize to meet customer requirements, it allows companies to spend less time cleaning and more time producing.

Application

The Alfa Laval MultiJet 45 is designed for the removal of the toughest residues from industrial tanks across a broad range of industries, such as the chemical, pulp and paper, ethanol, starch, oil.

Benefits

- 60% faster cleaning = more time for production
- Saves up to 70% of your cleaning cost
- Eliminates the need for confined space entry for manual tank cleaning
- Allows re-circulation of CIP media with particles in, up to 3 mm particle size
- Robust and durable design

Standard design

The choice of nozzle diameters can optimize jet impact length and flow rate at the desired pressure. A 2.1 material certificate and an ATEX certification are available.

Alfa Laval offers a wide range of tank cleaning machines suitable for different duties and industries. An alternative that offers performance similar to the Alfa Laval MultiJet 45 is the Alfa Laval GJ 8 for applications that require a small tank inlet opening.

The above drawings show the cleaning pattern achieved on a cylindrical horizontal vessel. The difference between the first cycle and the full pattern represents the number of additional cycles available to increase the density of the cleaning.

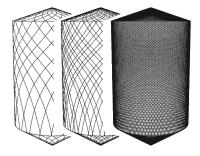


Working principle

The high-impact jet stream from the Alfa Laval MultiJet 45 rotary jet head covers the entire surface 360° of the tank interior in a successively denser pattern. This achieves a powerful mechanical impact with a low volume of water and cleaning media.

The flow of the cleaning fluid makes the nozzles perform a geared rotation around the vertical and horizontal axes. In the first cycle, the nozzles lay out a course pattern on the tank surface. The subsequent cycles gradually make the pattern denser until at full cleaning pattern is reached.

Once the full cleaning pattern is reached, the machine will start over again and continue to perform the next full cleaning pattern.



Certificates

2.1 material certificate and ATEX.

TECHNICAL DATA

Lubricant:	Self-lubricating with the cleaning fluid		
Max. throw length:	4 nozzle: 8 - 17 m		
Impact throw length:	4 nozzles: 4 - 10 m		
Pressure			
Working pressure:	4 nozzles: 3 - 12 bar		
Recommended pressure:	4 nozzles: 5 - 6.5 bar	4 nozzles: 5 - 6.5 bar	

Recommended pressure:

PHYSICAL DATA

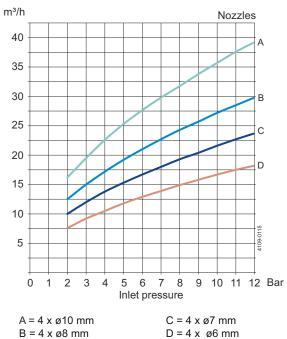
Materials			
316L (UNS S31603), PTFE, PEEK, ETFE, FPM, TFM			
Surface finish			
Exterior finish:	Mat		
Temperature			
Max. working temperature:	95 °C		
Max. ambient temperature:	140 °C		
Weight:	4 nozzles: 6.1 kg		
Connections			
Standard female thread:	11/2"Rp (BSP) male, 11/2" NPT male, adapter connection		

Caution

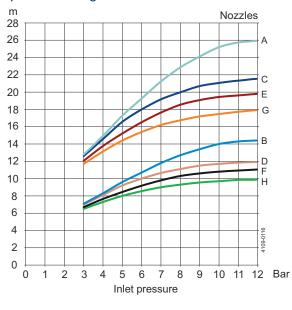
Avoid hydraulic shock, hard and abrasive particles above 3 mm in the cleaning liquid, as this can cause increased wear and/or damage of internal mechanisms. In general, a filter in the supply line is recommended. Do not use for gas evacuation or air dispersion. For steaming we refer to the manual.

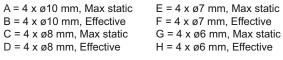
PERFORMANCE DATA, 4 NOZZLES

Flow rate



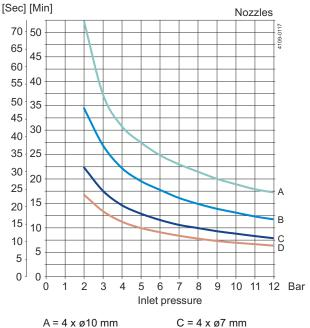
Impact throw length





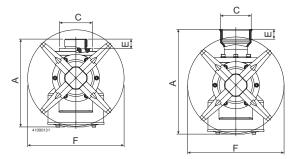
Qualification documentation

Cleaning time, complete pattern



 $B = 4 \times \emptyset 8 \text{ mm} \qquad D = 4 \times \emptyset 6 \text{ mm}$

Dimensions



Thread (11/2" Rp) male or Thread (11/2" NPT) male

	Α	С	E	F
mm	186	70	20	204

Female connection, prepared for adapter

	Α	С	E	F
mm	222	65	21	204

Documentation specification	
	ATEX approved machine for use in explosive atmospheres.
	Catagory 1 for installation in zone 0/20 in accordance with Directive 2014/34/EU
ATEX	ll 1G Ex h llC 85°C 175 °C Ga
	II 1D Ex h IIIC T85°C T140 °C Da

This document and its contents are subject to copyrights and other intellectual property rights owned by Alfa Laval Corporate AB. No part of this document may be copied, re-produced or transmitted in any form or by any means, or for any purpose, without Alfa Laval Corporate AB's prior express written permission. Information and services provided in this document are made as a benefit and service to the user, and no representations or warranties are made about the accuracy or suitability of this information and these services for any purpose. All rights are reserved.

200007275-2-EN-GB

© Alfa Laval Corporate AB