

Alfa Laval GJ PF FT

Rotary jet heads

Introduction

The Alfa Laval GJ PF FT is a rotary jet head tank cleaning machine for hygienic environments. Designed to clean tanks with capacities from 15-150 m^3 , it combines pressure and flow to create high-impact cleaning jets that rotate in a repeatable and reliable 360-degree cleaning pattern.

The GJ PF FT minimizes the consumption of water and cleaning media. Easy to customize to meet customer requirements, it allows companies to spend less time cleaning and more time producing.

Applications

The Alfa Laval GJ PF FT is designed for the removal of the toughest residues from hygienic tanks across a broad range of industries, such as the dairy, brewery, distillery, beverage, food, pharmaceutical, and personal care industries.

Due to its slim design, the GJ PF FT is ideal to retrofit spray balls, thereby reducing Cleaning-in-Place costs and cleaning time.

Benefits

- 60% faster cleaning = more time for production
- Saves up to 70% of your cleaning cost
- Eliminates the need for confined space entry for manual tank cleaning
- High-impact cleaning in a 360° repeatable cleaning pattern
- Cleaning process can be validated using Alfa Laval Rotacheck
- Slim design makes it possible to insert through small tank inlet openings

Standard design

The choice of nozzle diameters can optimize jet impact length and flow rate at the desired pressure.

Alfa Laval offers a wide range of tank cleaning machines suitable for different duties and industries. An alternative that offers performance similar to the Alfa Laval GJ PF FT is the Alfa Laval TJ20G, which offers a more hygienic design. The TJ20G is ideal for applications that require material traceability 3.1 material certification, ATEX certification, and smooth qualification and validation processes through the Alfa Laval Q-doc documentation package.

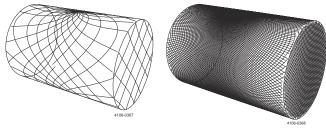


Working principle

The high-impact jet stream from the Alfa Laval GJ PF FT rotary jet head is designed to cover the entire surface of the tank interior in a successively denser pattern. This achieves a powerful mechanical impact with a low volume of water and cleaning media.

The flow of the cleaning fluid makes the nozzles perform a geared rotation around the vertical and horizontal axes. In the first cycle, the nozzles lay out a course pattern on the tank surface. The subsequent cycles gradually make the pattern denser until at full cleaning pattern is reached. Once the full cleaning pattern is reached, the machine will start over again and continue to perform the next full cleaning pattern.

Cleaning Pattern



First Cycle

Full Pattern

The above drawings show the cleaning pattern achieved on a cylindrical horizontal vessel. The difference between the first cycle and the full pattern represents the number of additional cycles available to increase the density of the cleaning.

Certificate

2.1 material certificate

TECHNICAL DATA

Lubricant:	Self-lubricating with the cleaning fluid	
Max. throw length:	14 - 20 m	
Dressure		
Pressure		
	0.00.	

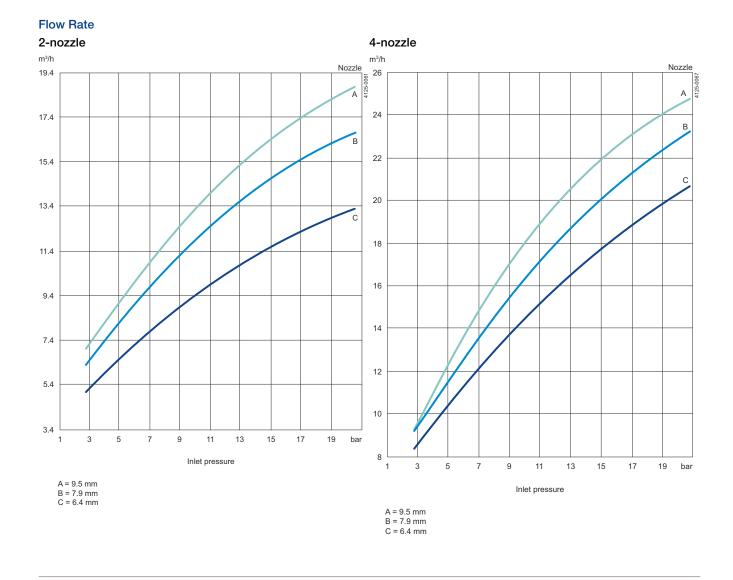
· ····································		
Working pressure:	3 - 28+ bar	
Recommended pressure:	4 - 20 bar	

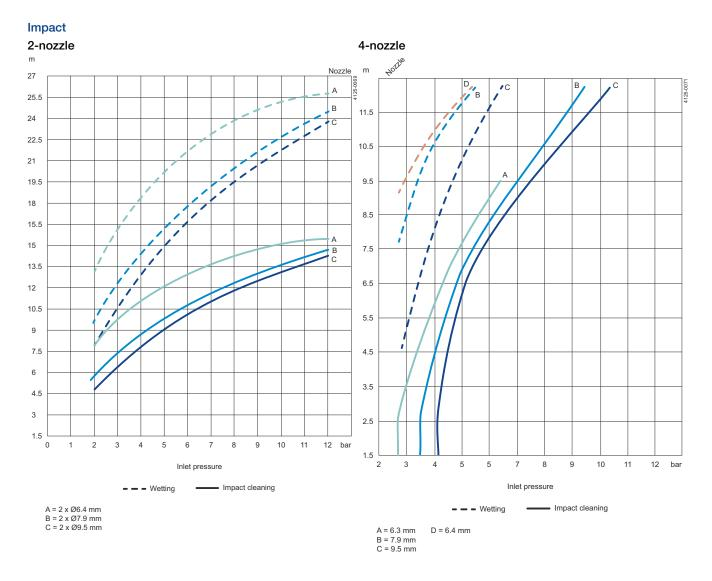
PHYSICAL DATA

316L, PPS ¹ , PTFE ¹ EPDM ¹ (FKM ¹ and FFKM ¹ available)
90 °C
140 °C
4.5 kg
0.8 µm
1½" US/IDØ38,4 Clip-on
1½" ISO 2852 Clamp
11/2" NPT female Thread
DN40 Clip-on DIN 11850 range 1
DN40 Clip-on DIN 11850 range 2
ODØ38,1/1½" ISO 2037 Weld-on

Caution

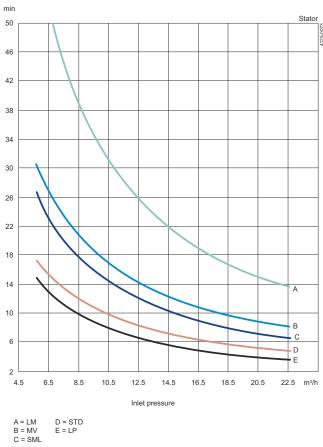
Avoid hydraulic shock, hard and abrasive particles in the cleaning liquid, as this can cause increased wear and/or damage of internal mechanisms. In general, a filter in the supply line is recommended. Do not use for gas evacuation or air dispersion. For steaming we refer to the manual.



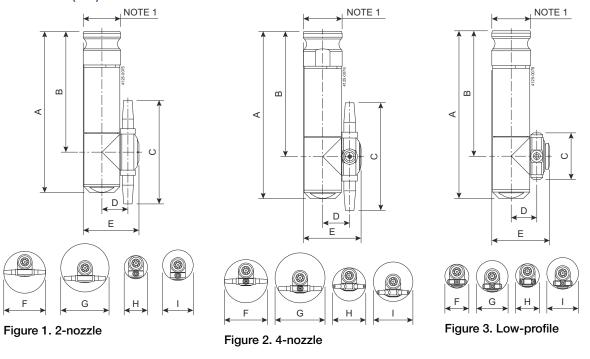


Custom inlets available. Contact your local Alfa Laval representative for details.

Cleaning Time



Dimensions (mm)



2-nozzle

→

E HOLLIO								
А	В	С	D	E	F	G	н	I
272	204	175	44	94	176	202	98	129

NOTE 1: 1-1/2" FNPT/2" CAMLOCK OR 1-1/2" BSP/2" CAMLOCK

4-nozzle

А	В	С	D	E	F	G	Н	I
272	204	175	44	94	176	202	134.47	160.35

NOTE 1: 1-1/2" FNPT/2" CAMLOCK OR 1-1/2" BSP/2" CAMLOCK

Low-profile version

А	В	С	D	E	F	G	н	I
272	204	76	42	94	97	129	97	129

→

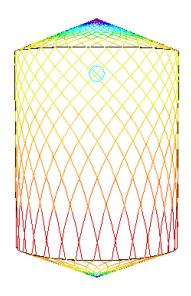
NOTE 1: 1-1/2" FNPT/2" CAMLOCK OR 1-1/2" BSP/2" CAMLOCK

TRAX simulation tool

TRAX is a unique software that simulates how the Alfa Laval GJ PF FT version performs in a specific tank or vessel. The simulation gives information on wetting intensity, pattern mesh width and cleaning jet velocity. This information is used to determine the best location of the tank cleaning device and the correct combination of flow, time, and pressure to implement. A TRAX demo containing different cleaning simulations covering a variety of applications can be used as a reference and documentation for tank cleaning applications. The TRAX demo is free and available upon request.

Wetting Intensity







D9.1 m (360"), H14.7 m (580"), 2xØ7.94 mm (2xØ5/16") Time = 4.25 min

D9.1 m (360"), H14.7 m (580"), 2xØ7.94 mm (2xØ5/16") Time = 17 min

This document and its contents are subject to copyrights and other intellectual property rights owned by Alfa Laval Corporate AB. No part of this document may be copied, re-produced or transmitted in any form or by any means, or for any purpose, without Alfa Laval Corporate AB's prior express written permission. Information and services provided in this document are made as a benefit and service to the user, and no representations or warranties are made about the accuracy or suitability of this information and these services for any purpose. All rights are reserved.

200006879-1-EN-GB